

# Full Extension Soft-Close Undermount Drawer Slide

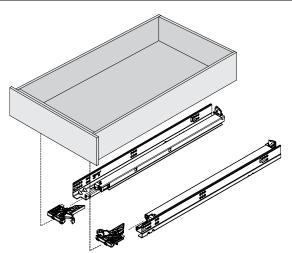
## **SPECIFICATIONS**

Number:	Full Extension Soft-Close Undermount Drawer Slide	
Mounting:	Side, for Frame or Frameless Construction	
Height:	1-7/8"	
Load Rating:	120-Pound Class	
Finish:	Zinc	
Travel:	Full Extension	
Sizes:	18", 20", 21", 22", 24", 27", 30"	
Packaged:	Bulk (B): 4 Pairs per Carton	
Release Lever:	MUV1D-RL: Up/Down Height Adjustment. 60 pairs per carton MUV2D-RL: Up/Down Height, Side-to-Side Adjustment. 24 pairs per cartor MUV3D-RL: Up/Down Height, Side-to-Side, In/Out Adjustment. 12 pairs pe	
	MUVRL INSET: Inset Adjuster (MUV2D-RL Add On). 12 pairs per carton	
Fasteners:	MUV-122: #7 x 5/8" Flat Head Screw – Slide MUV-123: #6 x 1/2" Truss Head Screw – Front Release Levers and Rear Brack	ket
Install Jig:	MUV-124	

## **Material Thickness**

For use with the following material thicknesses: 5/8" [16mm] 9/16" [14mm] 1/2" [13mm]

## DRAWER ASSEMBLY



## **Maximum Operating Conditions**

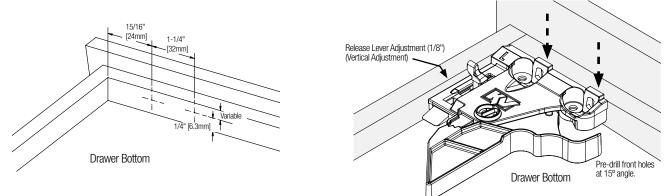
Maximum Drawer Width:	42"
Maximum Load Rating:	120 lb.
Maximum Drawer Material Thickness:	5/8"

Note: Frame Applications must be blocked out.

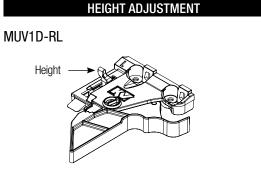
Reference Page 6 for two critical drawer dimensions:

- Max. Drawer Bottom Recess
- Inside Drawer Width

## **DRAWER HARDWARE INSTALLATION**



# **RELEASE LEVERS**



HEIGHT & SIDE-TO-SIDE & IN/OUT ADJUSTMENT

In/Out

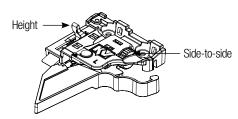
Side-to-side

MUV3D-RL

Height

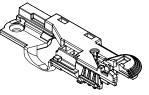
#### **HEIGHT & SIDE-TO-SIDE ADJUSTMENT**

#### MUV2D-RL



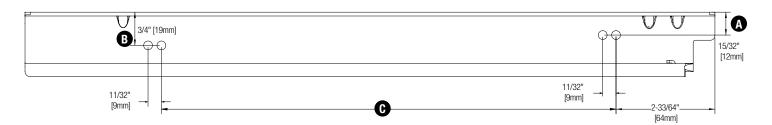
#### **IN/OUT ADJUSTMENT**

MUVRL INSET (add onto MUV2D-RL)




Part Number	Height	Side-to-Side	In/Out
MUV1D-RL	+ 1/8" [3mm]	-	-
MUV2D-RL	+ 1/8" [3mm]	± 1/16" [1.5mm]	-
MUV3D-RL	+ 1/8" [3mm]	± 1/16" [1.5mm]	+ 3/32" [2.5mm]

## **BOTTOM HOLE PATTERN**

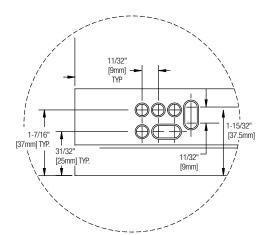


Slide	Cabinet Depth	Min. Interior Depth	Slide Length	Drawer Length	Travel Length	A	В	C
MUVHDAB 30	30-3/4"	30"	30-7/16"	30"	29.254"	15/32"	3/4"	12-1/2"
	[781mm]	[762mm]	[773mm]	[762mm]	[743.05mm]	[12mm]	[19mm]	[317mm]
MUVHDAB 27	27-3/4"	27"	27-7/16"	27"	26.678"	15/32"	3/4"	12-1/2"
	[705mm]	[610mm]	[697mm]	[610mm]	[667.46mm]	[12mm]	[19mm]	[317mm]
MUVHDAB 24	24-3/4"	24"	24-7/16"	24"	23.278"	15/32"	3/4"	12-1/2"
	[629mm]	[610mm]	[621mm]	[610mm]	[591.26mm]	[12mm]	[19mm]	[317mm]
MUVHDAB 22	22-3/4"	22"	22-7/16"	22"	21.277"	15/32"	3/4"	12-1/2"
	[578mm]	[533mm]	[570mm]	[533mm]	[540.44mm]	[12mm]	[19mm]	[317mm]
MUVHDAB 21	21-3/4"	21"	21-7/16"	21"	20.279"	15/32"	3/4"	12-1/2"
	[553mm]	[533mm]	[545mm]	[533mm]	[515.10mm]	[12mm]	[19mm]	[317mm]
MUVHDAB 20	20-3/4"	20"	20-7/16"	20"	19.273"	15/32"	3/4"	12-1/2"
	[527mm]	[457mm]	[520mm]	[457mm]	[489.53mm]	[12mm]	[19mm]	[317mm]
MUVHDAB 18	18-3/4"	18"	18-7/16"	18"	17.277"	15/32"	3/4"	12-1/2"
	[479mm]	[457mm]	[469mm]	[457mm]	[438.53mm]	[12mm]	[19mm]	[317mm]

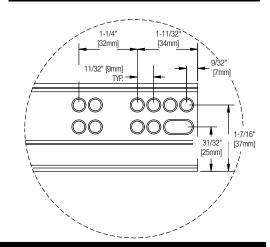
# FRAMELESS APPLICATIONS [with decorative front]



## **REAR SLIDE DETAIL**



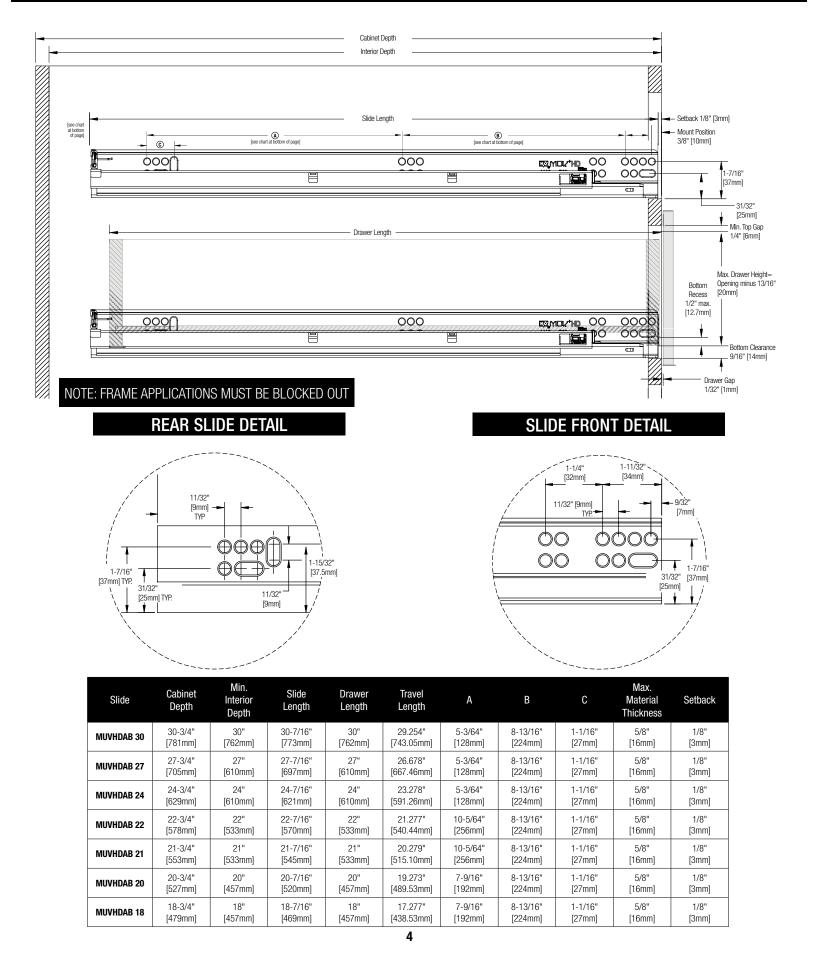
#### **SLIDE FRONT DETAIL**



Slide	Cabinet Depth	Min. Interior Depth	Slide Length	Drawer Length	Travel Length	А	В	C	Max. Material Thickness	Setback
MUVHDAB 30	30-3/4"	30"	30-7/16"	30"	29.254"	5-3/64"	8-13/16"	1-1/16"	5/8"	1/8"
	[781mm]	[762mm]	[773mm]	[762mm]	[743.05mm]	[128mm]	[224mm]	[27mm]	[16mm]	[3mm]
MUVHDAB 27	27-3/4"	27"	27-7/16"	27"	26.678"	5-3/64"	8-13/16"	1-1/16"	5/8"	1/8"
	[705mm]	[610mm]	[697mm]	[610mm]	[667.46mm]	[128mm]	[224mm]	[27mm]	[16mm]	[3mm]
MUVHDAB 24	24-3/4"	24"	24-7/16"	24"	23.278"	5-3/64"	8-13/16"	1-1/16"	5/8"	1/8"
	[629mm]	[610mm]	[621mm]	[610mm]	[591.26mm]	[128mm]	[224mm]	[27mm]	[16mm]	[3mm]
MUVHDAB 22	22-3/4"	22"	22-7/16"	22"	21.277"	10-5/64"	8-13/16"	1-1/16"	5/8"	1/8"
	[578mm]	[533mm]	[570mm]	[533mm]	[540.44mm]	[256mm]	[224mm]	[27mm]	[16mm]	[3mm]
MUVHDAB 21	21-3/4"	21"	21-7/16"	21"	20.279"	10-5/64"	8-13/16"	1-1/16"	5/8"	1/8"
	[553mm]	[533mm]	[545mm]	[533mm]	[515.10mm]	[256mm]	[224mm]	[27mm]	[16mm]	[3mm]
MUVHDAB 20	20-3/4"	20"	20-7/16"	20"	19.273"	7-9/16"	8-13/16"	1-1/16"	5/8"	1/8"
	[527mm]	[457mm]	[520mm]	[457mm]	[489.53mm]	[192mm]	[224mm]	[27mm]	[16mm]	[3mm]
MUVHDAB 18	18-3/4"	18"	18-7/16"	18"	17.277"	7-9/16"	8-13/16"	1-1/16"	5/8"	1/8"
	[479mm]	[457mm]	[469mm]	[457mm]	[438.53mm]	[192mm]	[224mm]	[27mm]	[16mm]	[3mm]

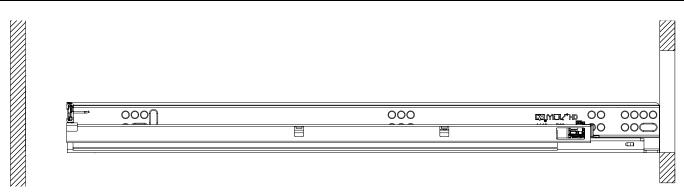


# FACE-FRAME APPLICATIONS [WITH DECORATIVE FRONT]



# **INSET APPLICATION**

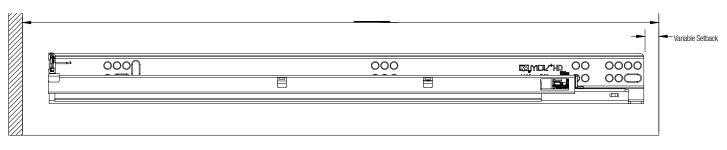
## FACE-FRAME



Min. Interior Depth Min. = Slide Length + Setback + 1/4" [6mm]

#### NOTE: FRAME APPLICATIONS MUST BE BLOCKED OUT

FRAMELESS



#### Min. Interior Depth

Min. = Slide Length + Setback + 1/4" [6mm]

# **RUNNER SETBACK INSET APPLICATIONS**

### 1D & 2D Release Lever

KV Part #: MUV1D-RL & MUV2D-RL

#### Charted setbacks set the face of the drawer front flush with face of cabinet

Drawer Sub-Front Thickness		Slide Setback			
1/2" [13mm]	11/16" [17.5mm]	13/16" [21mm]	15/16" [24mm]		
5/8" [16mm]	13/16" [21mm]	15/16" [24mm]	1-1/16" [27mm]		
3/4" [19mm]	15/16" [24mm]	1-1/16" [27mm]	1-3/16" [30mm]		
	5/8" [16mm]	3/4" [19mm]	7/8" [22mm]		
	Drawer Front Thickness				

Calculation: Drawer Sub-Front Thickness + Drawer Front Thickness - 7/16" [11mm]

#### 3D Release Lever

KV Part #: MUV3D-RL

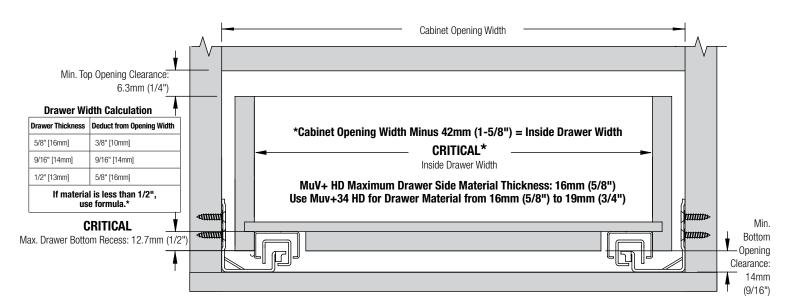
Charted setbacks set the face of the drawer front flush with face of cabinet

Drawer Sub-Front Thickness		Slide Setback		
1/2" [13mm]	23/32" [18.5mm]	27/32" [22mm]	31/32" [25mm]	
5/8" [16mm]	27/32" [22mm]	31/32" [25mm]	1-3/32" [28mm]	
3/4" [19mm]	31/32" [25mm]	1-3/32" [28mm]	1-7/32" [31mm]	
	5/8" [16mm]	3/4" [19mm]	7/8" [22mm]	
	Drawer Front Thickness			

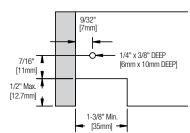
Calculation: Drawer Sub-Front Thickness + Drawer Front Thickness - 13/32" [10mm]

MUV<sup>+</sup>HD Full Extension Soft-Close Undermount Drawer Slide

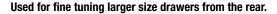
## **DRAWER DIMENSIONS** FOR FACE-FRAME AND FRAMELESS APPLICATIONS

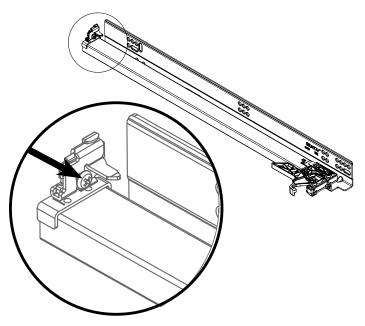


#### DRAWER NOTCH & BORE



#### REAR SIDE-TO-SIDE ADJUSTMENT





# KNAPE & VOGT

#### 2700 Oak Industrial Drive NE Grand Rapids, MI 49505 800.253.1561 • 616.459.3311 • fax 616.459.3290 www.ky.com

Copyright © 2021 Knape & Vogt, all rights reserved. Standard KV Commercial Warranty I Manufacturer reserves the right to change specifications without notice and without incurring responsibility for existing units. US Patent 8,430,567

#### KNAPE & VOGT LIMITED LIFETIME WARRANTY FOR COMMERCIAL PRODUCTS

This warranty is given to the initial purchaser of new commercial products purchased from Knape & Vogt and its subsidiaries. The warranty covers defects in materials and workmanship. The warranty does not apply to defects resulting from misuse, damage or abuse, normal wear and tear, accident, modification, improper installation or maintenance, third party materials or damage during shipping. The warranty is not transferable and does not cover any subsequent purchasers of the products. During the Limited Lifetime Warranty period, Knape & Vogt, will, at its option, repair or replace any defective product with a comparable product or component. This Limited Warranty is for repair or replacement of defective products only and does not cover any other costs such as removal, installation, or other related expenses. For warranty service, please contact Knape & Vogt, 2700 0ak Industrial Drive, Grand Rapids, MI 49505, Attention: Customer Service. Information regarding the claimed defect and date of purchase of the product must be provided. Any defective product must be returned postage or freight prepaid to Knape & Vogt. THIS LIMITED WARRANTY CONSTITUTES THE ONLY WARRANTY FOR THE PRODUCTS AND ALL OTHER WARRANTIES OR REPRESENTATIONS, EXPRESS OR IMPLED, BY OPERATION OF LAW OR OTHERWISE, INCLUDING BUT NOT LIMITED TO ANY IMPLIED WARRANTY OF MERCHANTABILITY OR FITNESS FOR A PARTICULAR PURPOSE, ARE HEREBY EXPRESSLY DISCLAIMED. THIS LIMITED WARRANTY CONSTITUTES THE SOLE REMEDY AVAILABLE WITH REGARD TO ANY DEFECTIVE PRODUCTS. KNAPE & VOGT SHALL NOT BE LIABLE FOR ANY INCIDENTAL, INDIRECT, CONSEQUENTIAL OR SPECIAL DAMAGES, INCLUDING WITHOUT LIMITATION, LOSS OF TIME, INCONVENIENCE, OR LOST REVENUES OR PROFITS.