

# אטט<sup>+</sup>34HD Full Extension Soft-Close Undermount Drawer Slide

## **SPECIFICATIONS**

Number: Full Extension Soft-Close Undermount Drawer Slide

**Mounting:** Side, for Frame or Frameless Construction

Height: 1-7/8"

**Load Rating:** 120-Pound Class

> Finish: Zinc

**Full Extension** Travel:

Sizes: 18", 20", 21", 22", 24", 27", 30"

Packaged: Bulk (B): 4 Pairs per Carton

MUV1D-RL: Up/Down Height Adjustment. 60 pairs per carton Release Lever:

> MUV2D-RL: Up/Down Height, Side-to-Side Adjustment. 24 pairs per carton MUV3D-RL: Up/Down Height, Side-to-Side, In/Out Adjustment. 12 pairs per carton

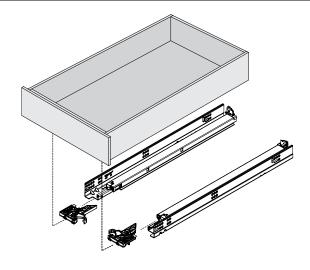
MUVRL INSET: Inset Adjuster (MUV2D-RL Add On). 12 pairs per carton

**Fasteners:** MUV-122: #7 x 5/8" Flat Head Screw - Slide

MUV-123: #6 x 1/2" Truss Head Screw – Front Release Levers and Rear Bracket

**Install Jiq:** MUV-124

## DRAWER ASSEMBLY



## **Material Thickness**

For use with the following material thicknesses: 3/4" [19mm]

11/16" [17.5mm] 5/8" [16mm]

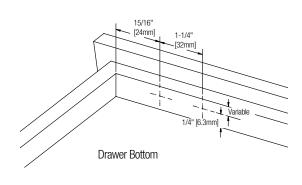
## **Maximum Operating Conditions**

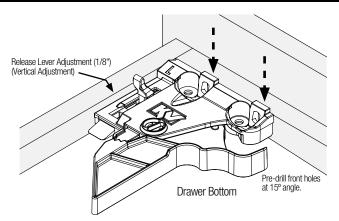
42" Maximum Drawer Width: Maximum Load Rating: 120 lb. Maximum Drawer Material Thickness: 3/4" Note: Frame Applications must be blocked out.

#### Reference Page 6 for two critical drawer dimensions:

- Max. Drawer Bottom Recess
- Inside Drawer Width

## DRAWER HARDWARE INSTALLATION



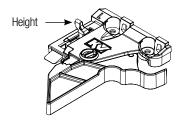


## M□V<sup>+</sup>34HD Full Extension Soft-Close Undermount Drawer Slide

## **RELEASE LEVERS**

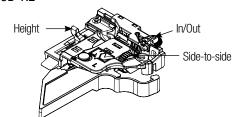
### **HEIGHT ADJUSTMENT**

## MUV1D-RL



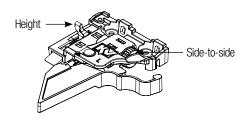
## HEIGHT & SIDE-TO-SIDE & IN/OUT ADJUSTMENT

## MUV3D-RL



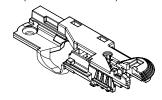
### **HEIGHT & SIDE-TO-SIDE ADJUSTMENT**

#### MUV2D-RL



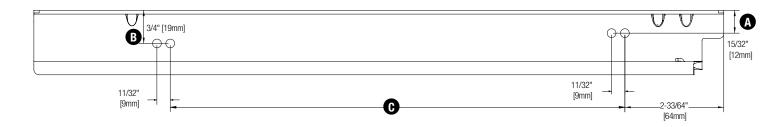
## IN/OUT ADJUSTMENT

MUVRL INSET (add onto MUV2D-RL)



Part Number	Height	Side-to-Side	In/Out
MUV1D-RL	+ 1/8" [3mm]	-	_
MUV2D-RL	+ 1/8" [3mm]	± 1/16" [1.5mm]	_
MUV3D-RL	+ 1/8" [3mm]	± 1/16" [1.5mm]	+ 3/32" [2.5mm]

## **BOTTOM HOLE PATTERN**




Slide	Cabinet Depth	Min. Interior Depth	Slide Length	Drawer Length	Travel Length	Α	В	С
MUV34HDAB 30	30-3/4"	30"	30-7/16"	30"	29.254"	15/32"	3/4"	12-1/2"
	[781mm]	[762mm]	[773mm]	[762mm]	[743.05mm]	[12mm]	[19mm]	[317mm]
MUV34HDAB 27	27-3/4"	27"	27-7/16"	27"	26.678"	15/32"	3/4"	12-1/2"
	[705mm]	[610mm]	[697mm]	[610mm]	[667.46mm]	[12mm]	[19mm]	[317mm]
MUV34HDAB 24	24-3/4"	24"	24-7/16"	24"	23.278"	15/32"	3/4"	12-1/2"
	[629mm]	[610mm]	[621mm]	[610mm]	[591.26mm]	[12mm]	[19mm]	[317mm]
MUV34HDAB 22	22-3/4"	22"	22-7/16"	22"	21.277"	15/32"	3/4"	12-1/2"
	[578mm]	[533mm]	[570mm]	[533mm]	[540.44mm]	[12mm]	[19mm]	[317mm]
MUV34HDAB 21	21-3/4"	21"	21-7/16"	21"	20.279"	15/32"	3/4"	12-1/2"
	[553mm]	[533mm]	[545mm]	[533mm]	[515.10mm]	[12mm]	[19mm]	[317mm]
MUV34HDAB 20	20-3/4"	20"	20-7/16"	20"	19.273"	15/32"	3/4"	12-1/2"
	[527mm]	[457mm]	[520mm]	[457mm]	[489.53mm]	[12mm]	[19mm]	[317mm]
MUV34HDAB 18	18-3/4"	18"	18-7/16"	18"	17.277"	15/32"	3/4"	12-1/2"
	[479mm]	[457mm]	[469mm]	[457mm]	[438.53mm]	[12mm]	[19mm]	[317mm]

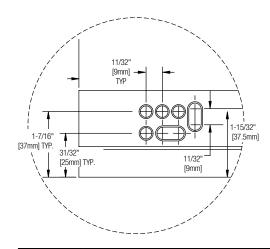


## JV<sup>+</sup>34HD Full Extension Soft-Close Undermount Drawer Slide

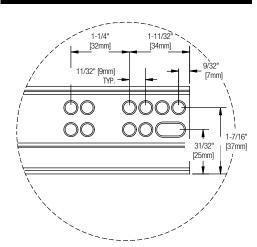
## FRAMELESS APPLICATIONS [WITH DECORATIVE FRONT]



## **REAR SLIDE DETAIL**



## **SLIDE FRONT DETAIL**

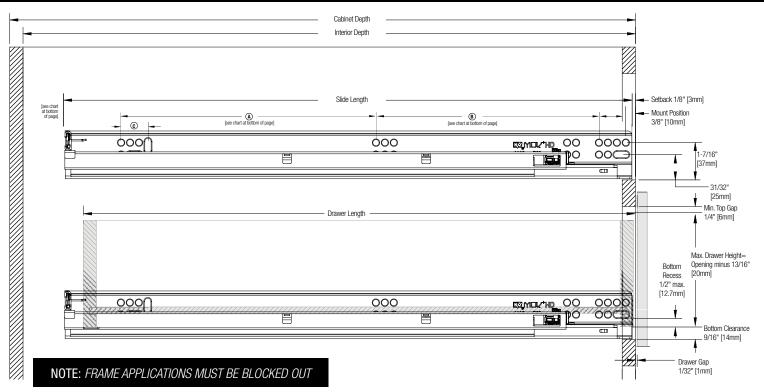


Slide	Cabinet Depth	Min. Interior Depth	Slide Length	Drawer Length	Travel Length	Α	В	С	Max. Material Thickness	Setback
MUV34HDAB 30	30"	30-3/4"	30-7/16"	30"	29.254"	5-3/64"	8-13/16"	1-1/16"	3/4"	1/8"
	[762mm]	[781mm]	[773mm]	[762mm]	[743.05mm]	[128mm]	[224mm]	[27mm]	[19mm]	[3mm]
MUV34HDAB 27	27"	27-3/4"	27-7/16"	27"	26.678"	5-3/64"	8-13/16"	1-1/16"	3/4"	1/8"
	[610mm]	[705mm]	[697mm]	[610mm]	[667.46mm]	[128mm]	[224mm]	[27mm]	[19mm]	[3mm]
MUV34HDAB 24	24"	24-3/4"	24-7/16"	24"	23.278"	5-3/64"	8-13/16"	1-1/16"	3/4"	1/8"
	[610mm]	[629mm]	[621mm]	[610mm]	[591.26mm]	[128mm]	[224mm]	[27mm]	[19mm]	[3mm]
MUV34HDAB 22	22"	22-3/4"	22-7/16"	22"	21.277"	10-5/64"	8-13/16"	1-1/16"	3/4"	1/8"
	[533mm]	[578mm]	[570mm]	[533mm]	[540.44mm]	[256mm]	[224mm]	[27mm]	[19mm]	[3mm]
MUV34HDAB 21	21"	21-3/4"	21-7/16"	21"	20.279"	10-5/64"	8-13/16"	1-1/16"	3/4"	1/8"
	[533mm]	[553mm]	[545mm]	[533mm]	[515.10mm]	[256mm]	[224mm]	[27mm]	[19mm]	[3mm]
MUV34HDAB 20	20"	20-3/4"	20-7/16"	20"	19.273"	7-9/16"	8-13/16"	1-1/16"	3/4"	1/8"
	[457mm]	[527mm]	[520mm]	[457mm]	[489.53mm]	[192mm]	[224mm]	[27mm]	[19mm]	[3mm]
MUV34HDAB 18	18"	18-3/4"	18-7/16"	18"	17.277"	7-9/16"	8-13/16"	1-1/16"	3/4"	1/8"
	[457mm]	[479mm]	[469mm]	[457mm]	[438.53mm]	[192mm]	[224mm]	[27mm]	[19mm]	[3mm]

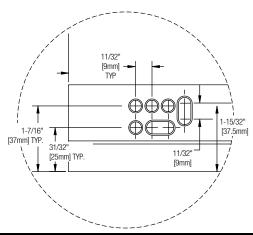


## M□V<sup>+</sup>34HD Full Extension Soft-Close Undermount Drawer Slide

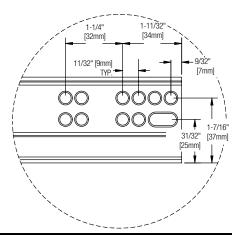
## FACE-FRAME APPLICATIONS [WITH DECORATIVE FRONT]







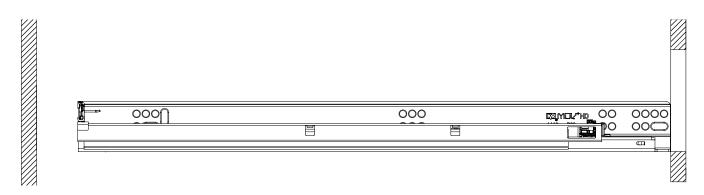
## SLIDE FRONT DETAIL



Slide	Cabinet Depth	Min. Interior Depth	Slide Length	Drawer Length	Travel Length	Α	В	С	Max. Material Thickness	Setback
MUV34HDAB 30	30"	30-3/4"	30-7/16"	30"	29.254"	5-3/64"	8-13/16"	1-1/16"	3/4"	1/8"
	[762mm]	[781mm]	[773mm]	[762mm]	[743.05mm]	[128mm]	[224mm]	[27mm]	[19mm]	[3mm]
MUV34HDAB 27	27"	27-3/4"	27-7/16"	27"	26.678"	5-3/64"	8-13/16"	1-1/16"	3/4"	1/8"
	[610mm]	[705mm]	[697mm]	[610mm]	[667.46mm]	[128mm]	[224mm]	[27mm]	[19mm]	[3mm]
MUV34HDAB 24	24"	24-3/4"	24-7/16"	24"	23.278"	5-3/64"	8-13/16"	1-1/16"	3/4"	1/8"
	[610mm]	[629mm]	[621mm]	[610mm]	[591.26mm]	[128mm]	[224mm]	[27mm]	[19mm]	[3mm]
MUV34HDAB 22	22"	22-3/4"	22-7/16"	22"	21.277"	10-5/64"	8-13/16"	1-1/16"	3/4"	1/8"
	[533mm]	[578mm]	[570mm]	[533mm]	[540.44mm]	[256mm]	[224mm]	[27mm]	[19mm]	[3mm]
MUV34HDAB 21	21"	21-3/4"	21-7/16"	21"	20.279"	10-5/64"	8-13/16"	1-1/16"	3/4"	1/8"
	[533mm]	[553mm]	[545mm]	[533mm]	[515.10mm]	[256mm]	[224mm]	[27mm]	[19mm]	[3mm]
MUV34HDAB 20	20"	20-3/4"	20-7/16"	20"	19.273"	7-9/16"	8-13/16"	1-1/16"	3/4"	1/8"
	[457mm]	[527mm]	[520mm]	[457mm]	[489.53mm]	[192mm]	[224mm]	[27mm]	[19mm]	[3mm]
MUV34HDAB 18	18"	18-3/4"	18-7/16"	18"	17.277"	7-9/16"	8-13/16"	1-1/16"	3/4"	1/8"
	[457mm]	[479mm]	[469mm]	[457mm]	[438.53mm]	[192mm]	[224mm]	[27mm]	[19mm]	[3mm]

## YUV+34HD Full Extension Soft-Close Undermount Drawer Slide

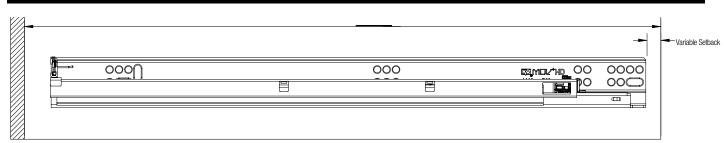
## **INSET APPLICATION**



Min. Interior Depth

Min. = Slide Length + Setback + 1/4" [6mm]

NOTE: FRAME APPLICATIONS MUST BE BLOCKED OUT



Min. Interior Depth

Min. = Slide Length + Setback + 1/4" [6mm]

## **RUNNER SETBACK INSET APPLICATIONS**

1D & 2D Release Lever

KV Part #: MUV1D-RL & MUV2D-RL

Charted setbacks set the face of the drawer front flush with face of cabinet

Drawer Sub-Front Thickness		Slide Setback			
1/2" [13mm]	37/64" [14.5mm]	23/32" [18mm]	13/16" [21mm]		
5/8" [16mm]	23/32" [18mm]	13/16" [21mm]	15/16" [24mm]		
3/4" [19mm]	13/16" [21mm]	15/16" [24mm]	1-1/16" [27mm]		
	5/8" [16mm]	3/4" [19mm]	7/8" [22mm]		
	Drawer Front Thickness				

Calculation: Drawer Sub-Front Thickness + Drawer Front Thickness - 9/16" [14mm]

3D Release Lever KV Part #: MUV3D-RL

Charted setbacks set the face of the drawer front flush with face of cabinet

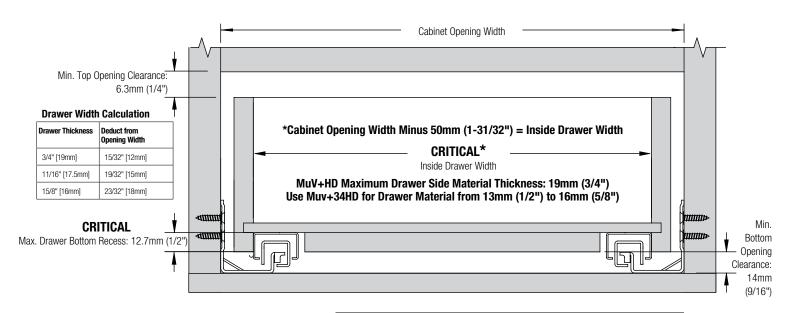
Drawer Sub-Front Thickness		Slide Setback			
1/2" [13mm]	39/64" [15.5mm]	3/4" [19mm]	27/32" [22mm]		
5/8" [16mm]	3/4" [19mm]	27/32" [22mm]	31/32" [25mm]		
3/4" [19mm]	27/32" [22mm]	31/32" [25mm]	1-3/32" [28mm]		
	5/8" [16mm]	3/4" [19mm]	7/8" [22mm]		
	Drawer Front Thickness				

Calculation: Drawer Sub-Front Thickness + Drawer Front Thickness - 33/64" [13mm]

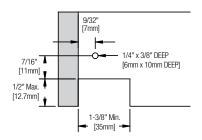


## M□V+34HD Full Extension Soft-Close Undermount Drawer Slide

## DRAWER DIMENSIONS FOR FACE-FRAME AND FRAMELESS APPLICATIONS

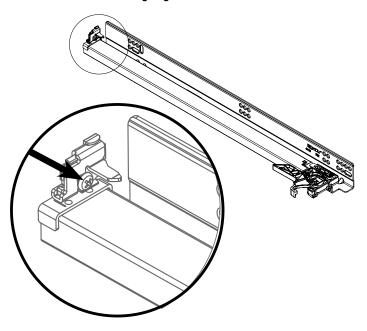


#### **DRAWER NOTCH & BORE**



#### **REAR SIDE-TO-SIDE ADJUSTMENT**

Used for fine tuning larger size drawers from the rear.



## **KNAPE & VOGT LIMITED LIFETIME WARRANTY** FOR COMMERCIAL PRODUCTS

This warranty is given to the initial purchaser of new commercial products purchased from Knape & Vogt and its subsidiaries. The warranty covers defects in materials and workmanship. The warranty does not apply to defects resulting from misuse, damage or ábuse, normal wear and tear, accident, modification, improper installation or maintenance, third party materials or damage during shipping. The warranty is not transferable and does not cover any subsequent purchasers of the products. During the Limited Lifetime Warranty period, Knape & Vogt, will, at its option, repair or replace any defective product with a comparable product or component. This Limited Warranty is for repair or replacement of defective products only and does not cover any other costs such as removal, installation, or other related expenses. For warranty service, please contact Knape & Vogt, 2700 Oak Industrial Drive, Grand Rapids, MI 49505, Attention: Customer Service. Information regarding the claimed defect and date of purchase of the product must be provided. Any defective product must be returned postage or freight prepaid to Knape & Vogt. THIS LIMITED WARRANTY CONSTITUTES THE ONLY WARRANTY FOR THE PRODUCTS AND ALL OTHER WARRANTIES OR REPRESENTATIONS, EXPRESS OR IMPLIED, BY OPERATION OF LAW OR OTHERWISE, INCLUDING BUT NOT LIMITED TO ANY IMPLIED WARRANTY OF MERCHANTABILITY OR FITNESS FOR A PARTICULAR PURPOSE, ARE HEREBY EXPRESSLY DISCLAIMED. THIS LIMITED WARRANTY CONSTITUTES THE SOLE REMEDY AVAILABLE WITH REGARD TO ANY DEFECTIVE PRODUCTS. KNAPE & VOGT SHALL NOT BE LIABLE FOR ANY INCIDENTAL, INDIRECT, CONSEQUENTIAL OR SPECIAL DAMAGES, INCLUDING WITHOUT LIMITATION, LOSS OF TIME, INCONVENIENCE, OR LOST RÉVENUES OR PROFITS.



2700 Oak Industrial Drive NE Grand Rapids, MI 49505 800.253.1561 • 616.459.3311 • fax 616.459.3290 www.kv.com

Copyright @ 2021 Knape & Vogt, all rights reserved. Standard KV Commercial Warranty I Manufacturer reserves the right to change specifications without notice and without incurring responsibility for existing units. US Patent 8,430,567