Max. Door Dimensions: 72" H x 26" W

Max. Weight: 75 lbs.

Inset and Partial Overlay

Step 1: SLIDES


8091:

1 pair of Slides packed without Hinges or Hinge Bases

Part Number: 8091P EB XX (XX=Length) - *example: 8091P EB 24*

Length: 12", 13", 14", 15", 16", 18", 20", 22", 24", 26", 28", 30"

Quantity Per Door: 1



8092:

1 pair of Slides packed with attached Hinge Base


Part Number: 8092P EB XX (XX=Length) - example: 8092P EB 24

Length: 12", 13", 14", 15", 16", 18", 20", 22", 24", 26", 28", 30"

Quantity Per Door: 1



Attached Hinge Base



Max. Door Dimensions: 72" H x 26" W

Max. Weight: 75 lbs.

Inset and Partial Overlay

Step 2: HINGES

FOR 8091



Part Number	Description	Cup Size	Door Thickness	Finish	# of Hinges	# of Bases	Fasteners
8080 HKS SAL EB	Standard	35mm	3/4"	Black	2	2	Yes
8080 HKL SAL EB	Overlay Door	40mm	3/4"	Black	2	2	Yes
8086 HKX SAL EB	Extra Thick Door	40mm	1-1/4"	Black	2	2	Yes
8080 HKS SAL	Standard	35mm	3/4"	Nickel	2	2	Yes
8080 HKF SAL	Standard w/ Free Swing	35mm	3/4"	Nickel	2	2	Yes
8080 HKL SAL	Overlay Door	40mm	3/4"	Nickel	2	2	Yes
8086 HKX SAL	Extra Thick Door	40mm	1-1/4"	Nickel	2	2	Yes
Quantity Par Door: 2	*						·

Quantity Per Door: 2

FOR 8092



Part Number	Description	Cup Size	Door Thickness	Finish	# of Hinges	# of Bases	Fasteners
8080 HKEZSEB	Standard	35mm	3/4"	Black	2	Bases attached to slide (8092 series)	Yes
8080 HKEZLEB	Overlay	40mm	3/4"	Black	2	Bases attached to slide (8092 series)	Yes
8085 HKEZTEB	Thick Door	40mm	1"	Black	2	Bases attached to slide (8092 series)	Yes
8086 HKEZXEB	Extra Thick Door	40mm	1-1/4"	Black	2	Bases attached to slide (8092 series)	Yes
8080 HKEZS	Standard	35mm	3/4"	Nickel	2	Bases attached to slide (8092 series)	Yes
8080 HKEZF	Standard w/ Free Swing	35mm	3/4"	Nickel	2	Bases attached to slide (8092 series)	Yes
8080 HKEZL	Overlay	40mm	3/4"	Nickel	2	Bases attached to slide (8092 series)	Yes
8085 HKEZT	Thick Door	40mm	1"	Nickel	2	Bases attached to slide (8092 series)	Yes
8086 HKEZX	Extra Thick Door	40mm	1-1/4"	Nickel	2	Bases attached to slide (8092 series)	Yes
Quantity Per Door: 2	2						



Max. Door Dimensions: 72" H x 26" W

Max. Weight: 75 lbs.

Inset and Partial Overlay

Step 3: PINION SHAFTS

Pinion Shafts can be cut to length

Black Finish - Two (2) Shaft Pack			
Length	Part #	Qty	
36"	8092SB EB 36	2	
48"	8092SB EB 48	2	
72"	8092SB EB 72	2	



8090 Pinion Shaft

Black Finish -	Ten (10) Shaft Pack	Pack			
Length	Part #	Qty.			
36"	8090B EB 36	10			
48"	8090B EB 48	10			
72"	8090B EB 72	10			

STEP 4: RAISED PANEL CASSETTE ROLLER:

8090P CR Raised Panel Cassette Roller

Part #: 8090P CR Additional protection for raised panel doors




Full Overlay - Requires the use of a partition wall within the cabinet or opening.

Step 1: SLIDES - 8091 ONLY

1 pair of Slides packed without Hinges or Hinge Bases

- Part Number: 8091P EB XX (XX=Length) - example: 8091P EB 24
- Length: 12", 13", 14", 15", 16", 18", 20", 22", 24", 26", 28", 30"

Quantity Per Door: 1



Max. Door Dimensions: 72" H x 26" W

Max. Weight: 75 lbs.

Full Overlay - Requires the use of a partition wall within the cabinet or opening.

Step 2: FULL OVERLAY KITS

FULL OVERLAY KITS				
Includes: Brackets, Hinges, Hinge Bases, Fasteners				
Kit	Hinge Compatibility	Qty. Needed Per Door		
8091FULL3/4 M	Grass	1		
8091FULL3/4 S Salice 1				

Typical Overlay Applications					
Door Thickness	Amount of Overlay	Pocket Width			
3/4"	3/4"	1-3/4"			
13/16"	11/16"	1-13/16"			
7/8"	5/8"	1-7/8"			
15/16"	9/16"	1-15/16"			
1"	1/2"	2"			
1-1/16"	7/16"	2-1/16"			
1-1/8"	3/8"	2-1/8"			
1-3/16"	5/16"	2-3/16"			
1-1/4"	1/4"	2-1/4"			

Step 3: PINION SHAFTS

· Pinion Shafts can be cut to length

8092 Pinion Shaft				
Black Finish -	Two (2) Shaft Pack			
Length	Part #	Qty		
36"	8092SB EB 36	2		
48"	8092SB EB 48	2		
72"	8092SB EB 72	2		



8090 Pinion Shaft				
Black Finish - Ten (10) Shaft Pack				
Length	Part #	Qty.		
36"	8090B EB 36	10		
48"	8090B EB 48	10		
72"	8090B EB 72	10		

STEP 4: RAISED PANEL CASSETTE ROLLER:

8090P CR Raised Panel Cassette Roller

Part #: 8090P CR Additional protection for raised panel doors



			•	•	0
Overla	y Applications		8091FULL3/4 S		
ness	Amount of Overlay	Pocket Width	•	•	
	3/4"	1-3/4"		-	
	11/16"	1-13/16"			
	5/8"	1-7/8"	•	•	
	9/16"	1-15/16"	Africa - Contract - Co		<u> </u>
	1/2"	2"	e inv	e Huit K∭ ⊛ ⊛	
	7/161	0.1/16	IN IN	and the second	



8091FULL3/4 M