



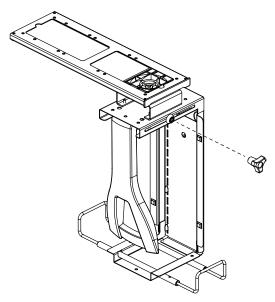
7351D

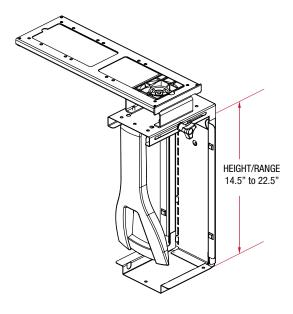
CPU Holder

Available in standard or locking models, the 7300 series CPU holders have increased stability and clamping force, stored on a 17" glide track, along with adding a tamper-proof locking nut to the current line of locking CPU holders

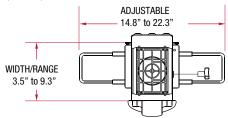
7300 series

Features	Benefits		
Plastic side clamp with bumpers	Increased stability and clamp force		
Tri-Lobed knob control to adjust clamp	Intuitive usability		
Side mountable	Allows for wall or table leg mounting		
360° swivel available on most models	Allows access to rear panel connections		
Models available with heavy-duty, tamper-proof locking nut with a special locking pentagonal key	Deters theft		
Adjustable width (3.5" to 9.3") and Height (14.5" to 22.5")	Can be customized to fit most tower CPU's		
Fixed mount or optional track (glide or ball bearing)	Storable		
Load capacity of 85 lbs	Safely supports heavy CPU's		

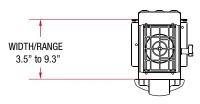




7361D (lockable)



7351D (non-lockable)



7311D (lockable)



7366D (lockable)



7301D (non-lockable)



7356D (non-lockable)

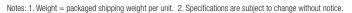


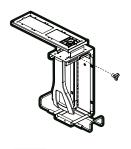
CPU Holder 7300 series

Ancillary Products:

- Knape & Vogt Waterloo CPU Holders are an ideal complement to any Knape & Vogt Waterloo keyboard support
- For flat panel displays, specify the Concerto flat panel support system

Model	Height Range	Width Range	Depth Range	Lockable	Track Size	Track Style	Weight
7301D	14.5" / 22.5"	3.5" / 9.3"	Unlimited	no	Fixed		8.0 lbs
7351D	14.5" / 22.5"	3.5" / 9.3"	Unlimited	no	17"	Plastic glide	10.0 lbs
7356D	14.5" / 22.5"	3.5" / 9.3"	Unlimited	no	17"	Ball bearing	12.4 lbs
7311D	14.5" / 22.5"	3.5" / 9.3"	14.8" / 22.3"	yes	Fixed		8.5 lbs
7361D	14.5" / 22.5"	3.5" / 9.3"	14.8" / 22.3"	yes	17"	Plastic glide	10.0 lbs
7366D	14.5" / 22.5"	3.5" / 9.3"	14.8" / 22.3"	yes	17"	Ball bearing	13.1 lbs









2700 Oak Industrial Dr. NE Grand Rapids, MI 49505-6026 USA 1.800.253.1561 | 616.459.3311 Fax: 877.636.3290 www.kv.com