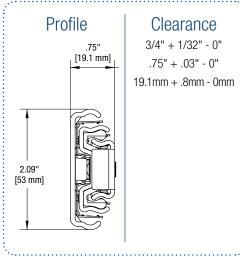
Heavy-Duty 200 lb. Load Class 3/4" Side Clearance Max. Drawer Width: 42"







8810 Heavy-Duty Full Extension Drawer Slide

The 8810 Heavy-Duty Full Extension Drawer Slide is designed to accommodate wider and heavier drawers for today's challenging applications in the commercial, residential and educational markets.

Applications

- Wood residential, commercial and office furniture
- Architectural, laboratory and school casework
- Store fixtures, medical carts
- Residential kitchen cabinetry

Specifications

Model: 8810 Heavy-Duty Full Extension Drawer Slide

Mounting: Side

Disconnect: Butterfly Lever Release

Hole Pattern: 32mm and Traditional

Face Frame Mounting: Slide must be blocked out. See Face Frame diagram. Do not use rear bracket.

Type: Ball-Bearing, Telescopic

Travel: Full Extension

Finish: Zinc Plated

Length: 10", 12", 14", 16", 18", 20", 22", 24", 26", 28"

Clearance: .75" +.03" - 0" on each side

Height: 2.09" [53mm]

Packaging: Bulk Pack (8810B): all sizes - 4 pair per carton

Slide Configuration: Unhanded

Origin: Made in USA

Rating

Load: 200 lb.

Max. Drawer Width: 42"

Flat Load Rating: 100 lb.- load rating based on an 18" slide mounted in a 24" wide drawer cycled 10,000 times.

As with all Knape & Vogt drawer slides, the 8810 is designed to meet or exceed ANSI performance standards established by BIFMA, BHMA and KCMA.

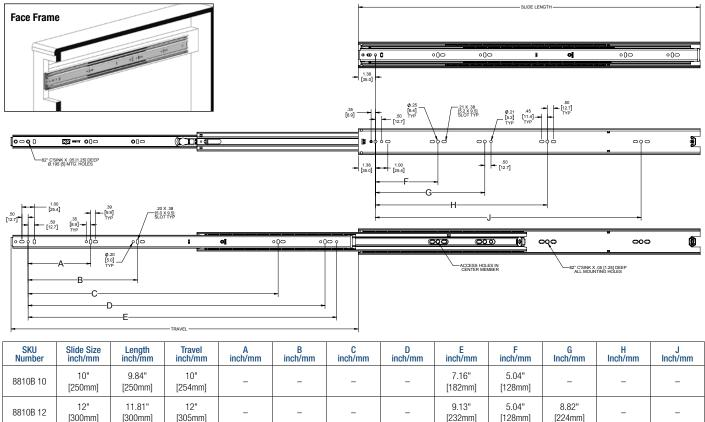
Hardware

#8 or #10 x 5/8" Phillips Flathead

Warranty

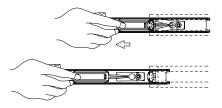
Limited Lifetime Warranty

Charted Information



| | [230mm] | | [2341111] | | | | | | [120mm] | | | |
|----------|----------------|-------------------|----------------|------------------|------------------|-------------------|-------------------|------------------|------------------|-------------------|-------------------|-------------------|
| 8810B 12 | 12" [300mm] | 11.81" [300mm] | 12" [305mm] | - | - | - | - | 9.13" [232mm] | 5.04" [128mm] | 8.82" [224mm] | - | - |
| 8810B 14 | 14" [350mm] | 13.78" [350mm] | 14" [356mm] | - | - | - | 10.08" [256mm] | - | 6.30" [160mm] | 8.82" [224mm] | - | - |
| 8810B 16 | 16" [400mm] | 15.75" [400mm] | 16" [406mm] | - | - | - | 11.34" [288mm] | - | - | 8.82" [224mm] | 12.60" [320mm] | - |
| 8810B 18 | 18" [450mm] | 17.72" [450mm] | 18" [457mm] | 5.04" [128mm] | - | - | 12.60" [320mm] | - | 5.04" [128mm] | 8.82" [224mm] | 13.86" [352mm] | - |
| 8810B 20 | 20" [500mm] | 19.69" [500mm] | 20" [508mm] | 5.04" [128mm] | - | - | 15.12" [384mm] | - | 5.04" [128mm] | 8.82" [224mm] | - | 16.38" [416mm] |
| 8810B 22 | 22" [550mm] | 21.65" [550mm] | 22" [559mm] | 5.04" [128mm] | - | - | 16.38" [416mm] | - | 5.04" [128mm] | 11.43" [256mm] | 13.86" [352mm] | 17.64" [448mm] |
| 8810B 24 | 24" [600mm] | 23.62" [600mm] | 24" [610mm] | 5.04" [128mm] | 8.82" [224mm] | 16.38" [416mm] | 20.16" [512mm] | - | 5.04" [128mm] | - | 13.86" [352mm] | 18.90" [480mm] |
| 8810B 26 | 26" [650mm] | 25.59" [650mm] | 26" [660mm] | 5.04" [128mm] | 8.82" [224mm] | - | 20.16" [512mm] | - | 5.04" [128mm] | 8.82" [224mm] | 13.86" [352mm] | 21.42" [544mm] |
| 8810B 28 | 28" [700mm] | 27.56" [700mm] | 28" [711mm] | 5.04" [128mm] | 8.82" [224mm] | 20.16" [512mm] | 23.94" [608mm] | - | 5.04" [128mm] | 8.82" [224mm] | 13.86" [352mm] | 21.42" [544mm] |

Butterfly Lever Release





Knape & Vogt reserves the right to change product specifications at any time without notice and without incurring responsibility for existing units.