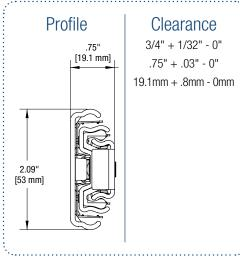
Heavy-Duty 200 lb. Class 3/4" Side Clearance Max. Drawer Width: 42"







8815 Heavy-Duty Over Travel Drawer Slide

The 8815 Heavy-Duty Over Travel Drawer Slide is designed to accommodate wider and heavier drawers for today's challenging applications in the commercial, residential and educational markets.

Applications

- Wood residential, commercial and office furniture
- Architectural, laboratory and school casework
- Store fixtures, medical carts
- Residential kitchen cabinetry

Specifications

Model: 8815 Heavy-Duty Over Travel Drawer Slide

Mounting: Side

Disconnect: Butterfly Lever Release

Hole Pattern: 32mm and Traditional

Face Frame Mounting: Slide must be blocked out. See Face Frame diagram. Do not use rear bracket.

Type: Ball-Bearing, Telescopic Travel: Over Travel Finish: Zinc Plated Length: 12", 14", 16", 18", 20", 22", 24", 26", 28" Clearance: .75" +.03" - 0" on each side Height: 2.09" [53mm] Packaging: Bulk Pack (8815B): all sizes - 4 pair per carton Slide Configuration: Unhanded Origin: Made in USA

Rating

Load: 200 lb.

Max. Drawer Width: 42"

As with all Knape & Vogt drawer slides, the 8815 is designed to meet or exceed ANSI performance standards as established by BIFMA, BHMA and KCMA.

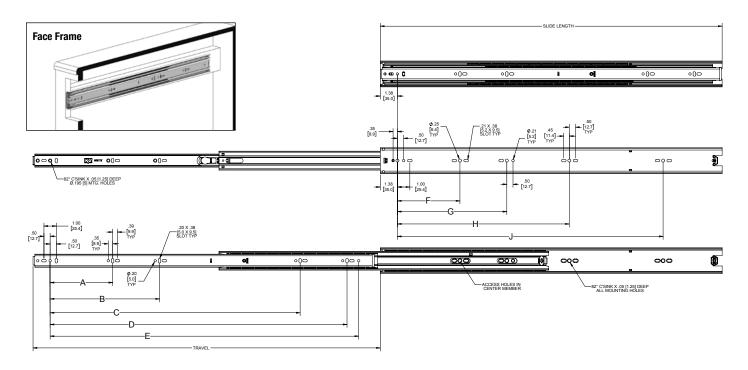
Hardware

#8 or #10 x 5/8" Phillips Flathead

Warranty

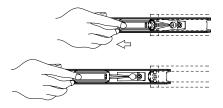
Limited Lifetime Warranty

Charted Information



SKU Number	Slide Size inch/mm	Length inch/mm	Travel inch/mm	A inch/mm	B inch/mm	C inch/mm	D inch/mm	E inch/mm	F inch/mm	G Inch/mm	H Inch/mm	l Inch/mm
8815B 12	12" [300mm]	11.81" [300mm]	13" [330mm]	-	-	-	-	9.12" [232mm]	5.04" [128mm]	8.82" [224mm]	-	-
8815B 14	14" [350mm]	13.78" [350mm]	15" [381mm]	-	-	-	-	8.82" [224mm]	6.30" [160mm]	8.82" [224mm]	-	-
8815B 16	16" [400mm]	15.75" [400mm]	17" [432mm]	5.04" [128mm]	-	-	-	12.60" [320mm]	-	8.82" [224mm]	12.60" [320mm]	-
8815B 18	18" [450mm]	17.72" [450mm]	19" [483mm]	5.04" [128mm]	-	-	13.86" [352mm]	-	5.04" [128mm]	8.82" [224mm]	13.86" [352mm]	-
8815B 20	20" [500mm]	19.69" [500mm]	21" [533mm]	5.04" [128mm]	-	-	15.12" [384mm	-	5.04" [128mm]	8.82" [224mm]	-	16.38" [416mm]
8815B 22	22" [550mm]	21.65" [550mm]	23" [584mm]	5.04" [128mm]	-	-	16.38" [416mm]	-	5.04" [128mm]	11.43" [256mm]	13.86" [352mm]	17.64" [448mm]
8815B 24	24" [600mm]	23.62" [600mm]	25" [635mm]	5.04" [128mm]	8.82" [224mm]	16.38" [416mm]	20.16" [512mm]	-	5.04" [128mm]	-	13.86" [352mm]	18.90" [480mm]
8815B 26	26" [650mm]	25.59" [650mm]	27" [686mm]	5.04" [128mm]	8.82" [224mm]	_	20.16" [512mm]	_	5.04" [128mm]	8.82" [224mm]	13.86" [352mm]	21.42" [544mm]
8815B 28	28" [700mm]	27.56" [700mm]	29" [737mm]	5.04" [128mm]	8.82" [224mm]	20.16" [512mm]	23.94" [608mm]	-	5.04" [128mm]	8.82" [224mm]	13.86" [352mm]	21.42" [544mm]

Butterfly Lever Release





Knape & Vogt reserves the right to change product specifications at any time without notice and without incurring responsibility for existing units.