



Profile Clearance 1/2" + 1/32"-0" .50" + .03"-0" 12.7mm + .8mm - 0mm

8455FM Soft-Closing Drawer Slides

The 8455FM Over Travel Self-Closing Drawer Slides is designed to quietly bring a drawer to the closed position. The KV Force Management series establishes a new standard in Soft-Close functionality by delivering superior performance in dampening action, effortless drawer opening and smooth operation.

Applications

- Wood residential and commercial furniture & cabinetry
- · Mobile carts
- Marine and RV cabinetry

Specifications

Model: 8455FM 1" Over Travel Soft-Closing Drawer Slide

Module: Soft-Close Mounting: Side

Disconnect: Lever Release

Hole Pattern: 32mm and Traditional

Face Frame Mounting: Yes

Type: Ball-Bearing
Travel: Over Travel

Finish: Anochrome, Ebony Black

Length: 16", 18", 20", 22", 24", 26", 28" Clearance: .50" + .03"-0" on each side

Height: 1.79" [45.5mm]

Packaging: Bulk Pack (8455FMB): all sizes – 10 pair per carton

Poly Pack (8455FMP): all sizes - 10 pair per carton

Action: Telescopic

Slide Configuration: Unhanded

Rating

Load: 90 lb.

Max. Drawer Width: 24"

As with all Knape & Vogt drawer slides, the 8455FM is designed to meet or exceed ANSI performance standards as established by BIFMA, BHMA and KCMA.

Accessories

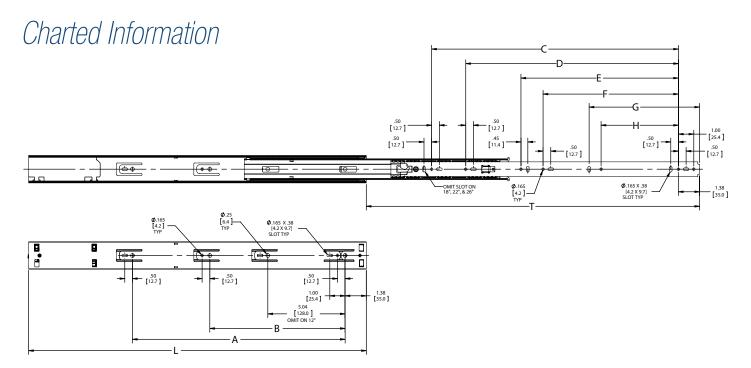
8403: Rear Mounting Bracket 8404: Front Face Frame Bracket

Hardware

#7 x 1/2" Phillips Pan Head

Warranty

Limited Lifetime Warranty



SKU Number*	Slide Size inch/mm	Length inch/mm	Travel inch/mm	A inch/mm	B inch/mm	C inch/mm	D inch/mm	E inch/mm	F inch/mm	G Inch/mm	H Inch/mm
8455FMB 16	16" [400mm]	16.00" [406.4mm]	16.99" [431.1mm]	-	8.82" [224.0mm]	-	-	7.54" [191.4mm]	5.04" [128.0mm]	7.08" [179.8mm]	-
8455FMB 18	18" [450mm]	18.00" [457.2mm]	18.99" [482.3mm]	-	8.82" [224.0mm]	12.60" [320.0mm]	-	8.54" [216.8mm]	_	7.08" [179.8mm]	5.04" [128.0mm]
8455FMB 20	20" [500mm]	20.00" [508.0mm]	20.99" [533.1mm]	12.60" [320.0mm]	8.82" [224.0mm]	13.86" [352.0mm]	-	9.54" [242.2mm]	_	7.08" [179.8mm]	5.04" [128.0mm]
8455FMB 22	22"	22.00"	22.99"	13.86"	8.82"	16.38"	15.12"	10.54"	8.82"	7.08"	5.04"
	[550mm]	[558.8mm]	[583.9mm]	[352.0mm]	[224.0mm]	[416.0mm]	[384.0mm]	[267.6mm]	[224.0mm]	[179.8mm]	[128.0mm]
8455FMB 24	24"	24.00"	24.99"	15.12"	8.82"	17.64"	16.38"	11.54"	8.82"	7.08"	5.04"
	[600mm]	[609.6mm]	[634.7mm]	[384.0mm]	[224.0mm]	[448.0mm]	[416.0mm]	[293.0mm]	[224.0mm]	[179.8mm]	[128.0mm]
8455FMB 26	26"	26.00"	26.99"	17.64"	8.82"	20.16"	17.64"	12.54"	8.82"	7.08"	5.04"
	[650mm]	[660.4mm]	[685.5mm]	[448.0mm]	[224.0mm]	[512.1mm]	[448.0mm]	[318.4mm]	[224.0mm]	[179.8mm]	[128.0mm]
8455FMB 28	28"	28.00"	28.99"	20.16"	8.82"	21.42"	18.90"	13.54"	8.82"	7.08"	5.04"
	[700mm]	[711.2mm]	[736.3mm]	[512.0mm]	[224.0mm]	[544.0mm]	[480.0mm]	[343.8mm]	[224.0mm]	[179.8mm]	[128.0mm]

^{*}Also available in Poly Pack (eg, 8455FMP 16)

Accessories

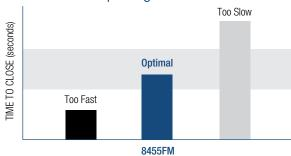


Mounting Bracket



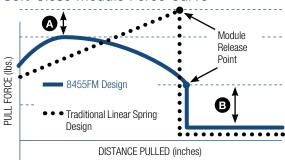
8404 Front Face Frame Bracket

Soft-Close Dampening Effect



- 8455FM soft-close slides close at the optimal speed due to the perfect balance of dampening and spring forces.
- Slides that close too fast have little to no dampening effect.
- Slides that close too slow have poor closure performance.

Soft-Close Module Force Curve



8455FM soft-close slides have:

- A lower peak pull force making them the easiest Soft-Close slides to open.
- Significantly less drop off force at the module release point eliminating the "jerkiness" of traditional linear spring designs.



Knape & Vogt reserves the right to change product specifications at any time without notice and without incurring responsibility for existing units.